


xTAG[®] Gastrointestinal Pathogen Panel (GPP)


Highly scalable gastrointestinal test with customizable detection of bacterial, viral, and parasitic pathogens to rule out the causes of infectious diarrhea.

One Test, Fourteen Confident Results



xTAG[®] Gastrointestinal Pathogen Panel (GPP)

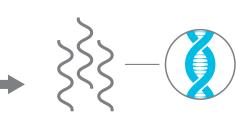
- Get Fast, Comprehensive Results: Detect and identify >90% of the causative bacterial, viral, and parasitic agents of gastroenteritis within 5 hours.*
- Simplify Your Detection Process: One test provides answers for 14 pathogens. Eliminate the hassle of managing multiple samples and testing methods.
- Optimize Your Resources: Minimize labor, reduce expenses, and improve overall laboratory and hospital efficiency, by reducing hands-on time and overall turnaround time.



A simple workflow that provides answers within 5 hours^{*} validated on both raw stool and Cary-Blair medium












Sample Pre-treatment 45-60 minutes

Nucleic Acid Extraction and Purification 45 minutes



Post-PCR



Bead Hybridization and Detection 1 hour







Data Acquisition and Analysis by MAGPIX[®] or Luminex[®] 200™** 10 minutes

*Time estimate of within 5 hours is for 24 samples.

xTAG[®] GPP

More results per test than traditional methods, in time to affect patient care.

Method	Tests For	Turnaround Time	Percent Positive	
Stool culture	Bacterial pathogens	2–3 days	Up to 6% ¹	
Ova and parasite (O&P) exam	Parasitic pathogens	Several days – sample must be collected over multiple days	Up to 3% ^{2,3}	
Rapid Tests (Rapid Immunoassays -lateral-flow, immunochromatography, dot blot)	Single pathogen per test	20-30 min	Varies	
Real-time PCR	1-3 pathogens per test	Under 5 hours	Varies; depends on the pathogen target, performance of assay, and number of assays	
ELISA	Single antigen/antibody per test	6-24 hours	Varies	
xTAG® GPP	14 bacterial, viral, and parasitic pathogens in a single test	Under 5 hours†	~35% - All 14 targets⁴	
xTAG [®] GPP - A highly scalable gastrointestinal test with customizable detection of bacterial, viral and parasitic pathogens to rule out infectious diarrhea.				

⁺Time estimate of within 5 hours is for 24 samples.

Same Day Detection with xTAG[®] GPP as Compared to Traditional Methods

Laboratory	Method	Pathogens Detected Average Time to Results	
Molecular	xTAG [®] GPP	 Adenovirus 40/41 <i>Campylobacter</i> (<i>C. jejuni, C. coli, and C. lari only</i>) <i>Clostridium difficile</i> (<i>C. difficile</i>) <i>Clostridium difficile</i> (<i>C. difficile</i>) <i>Cryptosporidium</i> (<i>C. parvum and C. hominis only</i>) <i>Entamoeba</i> <i>histolytica</i> <i>Entamoeba</i> <i>histolytica</i> <i>Escherichia coli</i> (<i>E. coli</i>) O157 <i>Escherichia coli</i> (<i>E. coli</i>) O157 <i>Enterotoxigenic</i> <i>E. coli</i> (ETEC) LT/ST <i>Giardia (G. lamblia</i> only, also known as <i>G. intestinalis</i> and <i>G. duodenalis</i>) <i>Norovirus GI/GII</i> <i>Norovirus A</i> <i>Salmonella</i> <i>Shigella</i> <i>Shigella</i> <i>Shigella</i> <i>Shigella</i> <i>Shigella</i> <i>Shigella</i> <i>Shigenic</i> <i>Shigella</i> <i>Shigela</i> <i>Shigella</i> <i>Shigella</i> <i>Shigela</i><td></td>	
Virology	Single-plex PCR	Adenovirus 40/41 Norovirus GI/GII Rotavirus A	
Microbiology	EIA and/or PCR and/or Culture	• Clostridium difficile toxin A/B 2 Hrs ⁵ 48 Hrs ⁷	
Microbiology	Culture	 Campylobacter Salmonella Shiga-like Toxin producing <i>E. coli</i> (STEC) Enterotoxigenic <i>E. coli</i> (ETEC) Shiga-like Toxin producing <i>E. coli</i> (STEC) Vibrio cholerae Shigella 	
Microbiology	EIA and/or Ova & Parasite Exam	• Cryptosporidium • Entamoeba histolytica 1Hr° 60 • Giardia lamblia	0 Hrs ¹⁰

The xTAG[®] GPP Can Detect the Following Pathogens:

Viruses
Adenovirus 40/41
Norovirus GI/GII
Rotavirus A
Parasites
Cryptosporidium (C. parvum and C. hominis only)
Entamoeba histolytica (E. histolytica)
Giardia (G. lamblia only - also known as G. intestinalis and G. duodenalis)

Ordering Information*

Product Name	Part Number
xTAG® Gastrointestinal Pathogen Panel (GPP) Kit	1032C0316 (96 tests)
MAGPIX® System	MAGPIX-XPONENT
Luminex [®] 200 [™] System with xPONENT [®]	LX200-XPON3.1

*Products are FDA Cleared for IVD Use.

DISCLAIMER: xTAG GPP positive results are presumptive and must be confirmed by FDA cleared tests or other acceptable reference methods. xTAG GPP is not intended to monitor or guide treatment for C. difficile infections. Please refer to the IVD package insert for the complete intended use and indications for uses.

REFERENCES

- Slutsker L, Ries AA, Greene KD, et al. Escherichia coli O157:H7 diarrhea in the United States: clinical and epidemiologic features. Ann Intern Med 1997;126(7):505-13. Fotedar R, Stark D, Beebe N, et al. PCR detection of entamoeba histolytica, entamoeba dispar, and entamoeba moshkovskii in stool samples from Sydney, 2.
- Australia. J Clin Microbiol 2007;45(3):1035-7.
- Tuncay S, et al. The evaluation of the techniques used for diagnosis of entamoeba histolytica in stool specimens. Türkiye Parazitol Derg 2007;31(3):188-93. 3.
- 4. Luminex Corporation | xTAG GPP Package Insert (2013).
- 5. Nexus. GPP Impact: Time and Motion Study at Royal Liverpool Hospital. Internal Data. November, 2012
- Svraka S, et al. Novel approach for detection of enteric viruses to enable syndrome surveillance of acute viral gastroenteritis. J Clin Microbiol 2009;47(6)1674-9. 6. 7.
- Hansen G, et al. Clostridium difficile: Navigating the testing options for diagnosis. Clin Lab News 2010;36(7).
- M'ikanatha NM, Dettinger LA, Perry A, et al. Culturing stool specimens for *Campylobacter* spp., Pennsylvania, USA. Emerg Infect Dis 2012;18(3). Aldeen WE, Carroll K, Robison A, et al. Comparison of nine commercially available enzyme-linked immunosorbent assays for detection of t in fecal 8.
- 9. specimens J Clin Microbiol 1998 36(5):1338.
- 10. Staat MA, et al. Intestinal parasite screening in internationally adopted children: Importance of multiple stool specimens. Pediatrics 2011;128(3):613-22.



orders@luminexcorp.com or support@luminexcorp.com

For In Vitro Diagnostic Use Only. Products are region specific and may not be approved in some countries/regions. Please contact Luminex at support@luminexcorp.com to obtain the appropriate product information for your country of residence. ©2013-2018 Luminex Corporation. All rights reserved. Luminex, xTAG, MAGPIX, and xPONENT are trademarks of Luminex Corporation, registered in the U.S. and other countries. Luminex 200 is a trademark of Luminex Corporation

www.luminexcorp.com

HEADQUARTERS UNITED STATES EUROPE +1 512 219 8020 +31.73.800.1900 info@luminexcorp.com europe@luminexcorp.com

CANADA +1.416.593.4323 info@luminexcorp.com CHINA +86 21 8036 9888 infocn@luminexcorp.com

JAPAN +81 3 5545 7440 infojp@luminexcorp.com